U.S. Healthcare - More Costly, Worse Outcomes

The World Health Organization's ranking of the world's health systems 2000 Report

1 France	**31** Finland
2 Italy	**32** Australia
3 San Marino	**33** Chile
4 Andorra	**34** Denmark
5 Malta	**35** Dominica
6 Singapore	**36** Costa Rica
7 Spain	**37** **United States**
8 Oman	**38** Slovenia
9 Austria	**39** Cuba
10 Japan	**40** Brunei

Health Care Administrative Costs in the U.S.

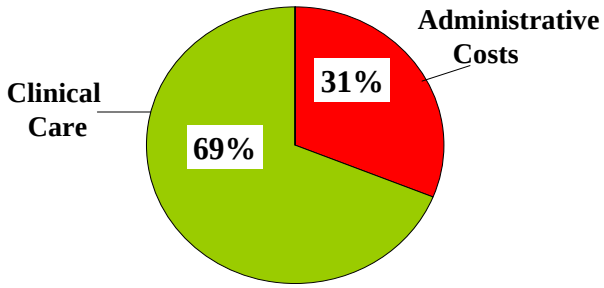

New England Journal of Medicine 8/03

Nations Health Spending per person 2003

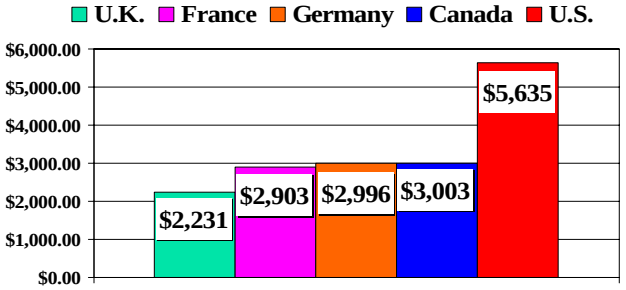

OECD Health Data 2005, OECD, Paris, 2005

Drug Companies' Cost Structure

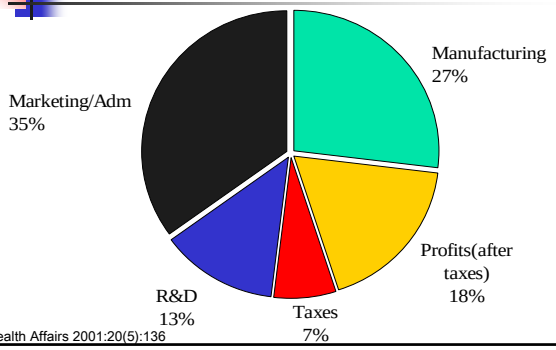

Health Affairs 2001:20(5):136

Potential Years of Life Lost

Per 100 People for All Causes
premature death preventable at any age

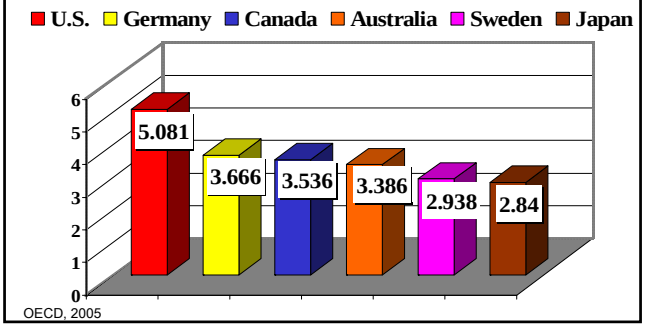

OECD, 2005

2005 Preference Poll

Financed by Taxpayers
Single Risk Pool

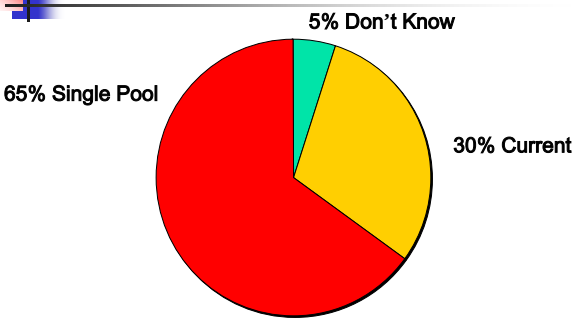

Pew Report, May 2005

Complete slide presentation:
www.HealthcareforAllColorado.org